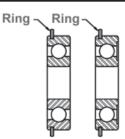
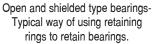
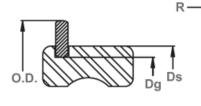


Snap Ring, External, Metric

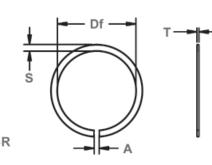
For Grooves in Outer Tracks of Ball or Roller Bearings. Once installed in the groove of a shaft, the portion of the ring protruding from the groove holds an assembly in place.







Shaft Diameter & Groove Dimensions



Free Diameter & Ring Measurement

Material: SAE 1065

R

RING	SHAFT DIAMETER		BEARING NUMBER				G	ROOVE S	IZE	RING DIMENSIONS								WEIGHT
NUMBER							DIAMETER		ASSEM- BLED	FREE I	DIAMETER	THICKNESS		SECTION		FREE GAP	Radius	PER
	Ds	Ds Ds		EXTRA													Max.	M (lbs.)
	mm	DEC.	LIGHT	LIGHT	MED.	HEAVY	Da	TOL.	0.D.	Df	TOL.	т	TOL.	S	TOL.	A	B	(105.)
SR-22	22	.8661		37-38			.8125		1.000	.799	+.000015	.042		.094		1/8 Max.	.035	2.7
SR-30	30	1.1811		200			1.109		1.359	1.094		.042		.125		3/32±1/32	.035	5.6
SR-32	32	1.2598	102	201			1.187		1.437	1.172		.042		.125		3/32±1/32	.035	6.0
SR-35	35	1.3780	103	202	300		1.306		1.547	1.291	+.000	.042		.125		3/32±1/32	.035	6.6
SR-37	37	1.4567			301		1.369		1.609	1.354	020	.042		.125		3/32±1/32	.035	7.0
SR-40	40	1.5748		203			1.500		1.750	1.485		.042		.125		3/32±1/32	.035	7.8
SR-42	42	1.6535	104		302		1.565		1.812	1.550		.042		.125		3/32±1/32	.035	7.8
SR-47	47	1.8504	105	204	303		1.756		2.062	1.741		.042		.156		1/8±1/32	.035	11.0
SR-52	52	2.0472		205	304		1.958		2.265	1.943		.042		.156		1/8±1/32	.035	12.1
SR-55	55	2.1654	106				2.071		2.375	2.056	+.000	.042		.156		1/8±1/32	.035	12.8
SR-62	62	2.4409	107	206	305	403	2.347		2.656	2.322	030	.065		.156		1/8±1/32	.050	21.9
SR-68	68	2.6772	108				2.552		2.922	2.527		.065		.188		1/8±1/32	.050	29.1
SR-72	72	2.8346		207	306	404	2.709		3.078	2.684		.065		.188		1/8±1/32	.050	30.8
SR-75	75	2.9528	109				2.828		3.203	2.803		.065		.188		1/8±1/32	.050	32.1
SR-80	80	3.1496	110	208	307	405	3.024		3.406	2.999		.065		.188		5/32±3/64	.050	34.2
SR-85	85	3.3465		209			3.221		3.594	3.196	+.000	.065		.188		5/32±3/64	.050	36.7
SR-90	90	3.5433	111	210	308	406	3.417		3.797	3.392	046	.095	±.002	.188	$\pm.003$	5/32±3/64	.060	56.5
SR-95	95	3.7402	112				3.615		3.984	3.590		.095		.188		5/32±3/64	.060	59.7
SR-100	100	3.9370	113	211	309	407	3.811		4.187	3.786		.095		.188		5/32±3/64	.060	62.1
SR-110	110	4.3307	114	212	310	408	4.205		4.578	4.180		.095		.188		3/16±1/16	.060	68.7
SR-115	115	4.5276	115				4.402	±.003	4.781	4.377	+.000	.095		.188		3/16±1/16	.060	72.2
SR-120	120	4.7244		213	311	409	4.536		5.094	4.506	062	.109		.281		3/16±1/16	.075	128.8
SR-125	125	4.9213	116	214			4.733		5.297	4.703		.109		.281		3/16±1/16	.075	136.0
SR-130	130	5.1181	117	215	312	410	4.930		5.500	4.900		.109		.281		3/16±1/16	.075	139.5
SR-140	140	5.5118	118	216	313	411	5.324		5.890	5.294		.109		.281		9/32±1/16	.075	150.4
SR-145	145	5.7087	119				5.521		6.078	5.491	+.000	.109		.281		9/32±1/16	.075	155.0
SR-150	150	5.9055	120	217	314	412	5.718		6.281	5.688	093	.109		.281		9/32±1/16	.075	160.9
SR-160	160	6.2992	121	218	315	413	6.111		6.672	6.081		.109		.281		9/32±1/16	.075	171.7
SR-170	170	6.6929	122	219	316		6.443		7.187	6.413		.120		.375		3/8±1/16	.090	267.4
SR-180	180	7.0866	124	220	317	414	6.837		7.594	6.807		.120		.375		3/8±1/16	.090	284.4
SR-190	190	7.4803		221	318	415	7.230		7.984	7.200	+.000	.120		.375		3/8±1/16	.090	300.1
SR-200	200	7.8740	126	222	319	416	7.624		8.375	7.594	125	.120		.375		3/8±1/16	.090	309.1
SR-210	210	8.2677	128			417	8.018		8.766	7.987		.120		.375		3/8±1/16	.090	319.0
SR-215	215	8.4646		224	320		8.215		8.969	8.184		.120		.375		3/8±1/16	.090	338.4
SR-225	225	8.8583	130		321	418	8.6083		9.328	8.578	+.000	.120		.375		15/32±3/3	.090	349.0
SR-230	230	9.0551		226			8.8051		9.562	8.775	156	.120		.375		15/32±3/3	.090	362.0
SR-240	240	9.4488	132		322		9.1988		9.953	9.168		.120		.375		15/32±3/3	.090	375.4

Hardness: All Ring Sizes - HRC 40-50

For alternate cutoff styles, contact Rotor Clip Technical Sales at +1.732.469.7333 (E-mail: tech@rotorclip.com)