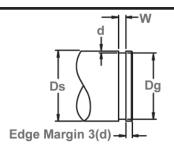
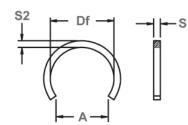
Snap Ring, External, Inch

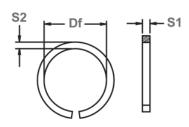
Square Section.

Once installed in the groove of a shaft the portion of the ring protruding from the groove holds an assembly in place.

SLC/SLO SHC/SHO Constant Section







Shaft Diameter & Groove Dimensions

Free Diameter & Ring Measurements

Material: SAE 1060-1075

RING NUMBER		SH	SHAFT		GROOVE DIMENSIONS				RING DIMENSIONS					
		DIAMETER		DIAMETER		WIDTH	DEPTH	FREE DIAMETER		SECTION			FREE GAP	
		Ds	Ds	-										
CLOSED*	OPEN*	DEC	mm	Dg	TOL.	W ±.002	d	Df	TOL.	S 1	TOL.	S2±.005	A Max.	
SHC-25	SH0-25	.250	6.35	.234	102	.036	.008	.230	102	.031	102	.031	.210	
SLC-31	SL0-31	.312	7.92	.296	1	.036	.008	.290	+.000	.031	1	.031	.260	
SHC-31	SH0-31	.312	7.92	.292	1	.045	.010	.287	020	.039	1	.039	.260	
SLC-37	SL0-37	.375	9.53	.357	1	.041	.009	.350	1	.035	1	.035	.315	
SHC-37	SH0-37	.375	9.53	.351	+.003	.052	.012	.344	1	.046	1	.046	.310	
SLC-43	SL0-43	.437	11.10	.417	000	.045	.001	.410	1	.039	1	.039	.370	
SHC-43	SH0-43	.437	11.10	.409	1	.062	.014	.403	1	.055	1	.055	.360	
SLC-50	SL0-50	.500	12.70	.476	1	.052	.012	.469		.046	1	.046	.420	
SHC-50	SH0-50	.500	12.70	.468	1	.069	.016	.461	1	.062	1	.062	.410	
SLC-56	SL0-56	.562	14.27	.530	1	.069	.016	.523	1	.062	1	.062	.470	
SHC-56	SH0-56	.562	14.27	.526	1	.078	.018	.519	+.000	.071	1	.071	.465	
SLC-62	SL0-62	.625	15.88	.597	1	.062	.014	.590	025	.055	1	.055	.525	
SHC-62	SH0-62	.625	15.88	.585	1	.085	.020	.578	1	.078	1	.078	.515	
SLC-68	SL0-68	.687	17.45	.659	1	.062	.014	.652	1	.055	±.002	.055	.580	
SHC-68	SH0-68	.687	17.45	.647	1	.085	.020	.640	1	.078	1	.078	.570	
SLC-75	SL0-75	.750	19.05	.718		.069	.016	.711	1	.062	1	.062	.630	
SHC-75	SH0-75	.750	19.05	.704	1	.100	.023	.694	1	.093	1	.093	.625	
SLC-81	SL0-81	.812	20.62	.780	1	.069	.016	.773		.062	1	.062	.690	
SHC-81	SH0-81	.812	20.62	.766	1	.100	.023	.759	1	.093	1	.093	.675	
SLC-87	SL0-87	.875	22.23	.839	1	.078	.018	.831	1	.071	1	.071	.735	
SHC-87	SH0-87	.875	22.23	.821	1	.117	.027	.813	1	.109	1	.109	.725	
SLC-93	SL0-93	.937	23.80	.901	1	.078	.018	.893	1	.071	1	.071	.790	
SHC-93	SH0-93	.937	23.80	.883	1	.117	.027	.875	+.000	.109	1	.109	.775	
SLC-100	SLC-100	1.000	25.40	.960	1	.085	.020	.950	035	.078	1	.078	.850	
SHC-100	SHC-100	1.000	25.40	.938	±.003	.133	.031	.928	1	.125	1	.125	.825	
SLC-106	SL0-106	1.062	26.97	1.022	1	.085	.020	1.012	1	.078	1	.078	.895	
SHC-106	SH0-106	1.062	26.97	1.000	1	.133	.031	.990	1	.125	1	.125	.880	
SLC-112	SL0-112	1.125	28.58	1.079	1	.100	.023	1.068	1	.093	1	.093	.950	
SHC-112	SH0-112	1.125	28.58	1.055	1	.148	.035	1.044	1	.140	1	.140	.930	
SLC-118	SL0-118	1.187	30.15	1.141	1	.100	.023	1.130	1	.093	1	.093	1.000	
SHC-118	SH0-118	1.187	30.15	1.117	1	.148	.035	1.106	1	.140	1	.140	.980	
SLC-125	SL0-125	1.250	31.75	1.196	1	.117	.027	1.184		.109	1	.109	1.050	
SHC-125	SH0-125	1.250	31.75	1.172	1	.164	.039	1.160	1	.156	±.003	.156	1.030	
SLC-131	SL0-131	1.312	33.32	1.258	1	.117	.027	1.246	1	.109	±.002	.109	1.100	
SHC-131	SH0-131	1.312	33.32	1.234	1	.164	.039	1.222	+.000	.156	±.003	.156	1.085	
SLC-137	SL0-137	1.375	34.93	1.315	1	.128	.030	1.304	046	.120	±.002	.120	1.150	
SHC-137	SH0-137	1.375	34.93	1.289	1	.180	.043	1.276	1	.172	±.003	.172	1.125	
SLC-143	SL0-143	1.437	36.50	1.377	1	.128	.030	1.364	1	.120	±.002	.120	1.205	
SHC-143	SH0-143	1.437	36.50	1.351	1	.018	.043	1.338	1	.172	±.003	.172	1.180	
SLC-150	SL0-150	1.500	38.10	1.438	1	.133	.031	1.424		.125	±.002	.125	1.260	
SHC-150	SH0-150	1.500	38.10	1.406	1	.195	.047	1.392	+.000	.187	±.003	.187	1.245	
SLC-162	SL0-162	1.625	41.28	1.563	1	.133	.031	1.547	062	.125	±.002	.125	1.375	
SHC-162	SH0-162	1.625	41.28	1.531	1	.195	.047	1.516	1	.187	±.003	.187	1.350	
SLC-175	SL0-175	1.750	44.45	1.672	1	.164	.039	1.657	1	.156	1	.156	1.475	
	FAVY: L=LIGH			11012		1101	1000	11001		1100		1100		

*NOTE: H=HEAVY; L=LIGHT Hardness: All Ring Sizes - 46-53