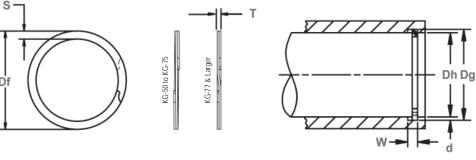




Internal, Heavy Duty These 2-turn rings provide 360° groove contact and are ideal for applications with high thrust loads.



Free Diameter & Ring Measurements

Housing Diameter & Groove Dimensions

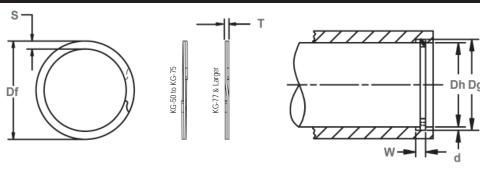
RING	HOUSING			GROOVE S					THRUST LOAD (lbs.)					
NO.	DIAMETER	DIAMETER		WII	DTH	DEPTH	FR		THICKNESS		SECTION		RING	GR00VE
	(In.)						DIAM	EIEK					Safety factor of	Safety factor of
	Dh	Dq	Tol.	W	Tol.	d	Df	Tol.	Т	Tol.	S	Tol.	3	2
KG-25*	.250	.268	101.	.020	101.	.009	.270	101.	.015	101.	.020	101.	561	159
KG-31*	.312	.330	1	.020		.009	.333	+.010	.015	1	.025		700	198
KG-37*	.375	.397	1	.029		.011	.400	000	.025	1	.030		1442	292
KG-43	.437	.461	1	.029		.012	.464	+.012/000	.025	1	.035		1680	371
KG-50	.500	.530	+.002	.039		.015	.538		.035	1	.045		2530	530
KG-51	.512	.542	002	.039		.015	.550	1	.035	1	.045		2590	540
KG-56	.562	.596	1	.039		.017	.605	1	.035	1	.055		2840	680
KG-62	.625	.665]	.039	+.003	.020	.675]	.035]	.055		3160	880
KG-68	.688	.732]	.039	000	.022	.743]	.035]	.065		3480	1070
KG-75	.750	.796]	.039		.023	.807]	.035]	.065		3790	1220
KG-77	.777	.825		.046		.024	.836]	.042]	.075		4720	1320
KG-81	.812	.862]	.046		.025	.873]	.042]	.075		4930	1440
KG-86	.866	.920		.046		.027	.931		.042	+.002	.075		5260	1650
KG-87	.875	.931	+.003	.046		.028	.943	+.013	.042	002	.085		5310	1730
KG-90	.901	.959	003	.046		.029	.972	000	.042		.085		5470	1850
KG-93	.938	1.000		.046		.031	1.013		.042		.085	+.003	5690	2060
KG-100	1.000	1.066		.046		.033	1.080		.042		.085	005	6070	2330
KG-102	1.023	1.091		.046		.034	1.105		.042		.085		6210	2460
KG-106	1.062	1.130		.056		.034	1.138		.050		.103		7010	2550
KG-112	1.125	1.197		.056		.036	1.205		.050		.103		7420	2860
KG-118	1.188	1.262		.056		.037	1.271		.050		.103		7840	3110
KG-125	1.250	1.330	+.004	.056		.040	1.339		.050		.103		8250	3530
KG-131	1.312	1.396	004	.056		.042	1.406		.050		.118		8660	3900
KG-137	1.375	1.461		.056	+.004	.043	1.471		.050		.118		9070	4180
KG-143	1.439	1.528		.056	000	.045	1.539		.050		.118		9490	4580
KG-145	1.456	1.548		.056		.046	1.559		.050	1	.118		9610	4730
KG-150	1.500	1.594		.056		.047	1.605		.050		.118		9900	4980
KG-156	1.562	1.658		.068		.048	1.675		.062		.128		12780	5300
KG-162	1.625	1.725	+.005	.068		.050	1.742	+.020	.062	+.003	.128		13290	5740
KG-165	1.653	1.755	005	.068		.051	1.772	000	.062	003	.128		13520	5960
KG-168	1.688	1.792		.068		.052	1.810		.062		.128		13810	6210
KG-175	1.750	1.858		.068		.054	1.876		.062		.128		14320	6680

^{*} No Removal Notch.

www.rotorclip.com

+1 732.469.7333 • sales@rotorclip.com





Free Diameter & Ring Measurements

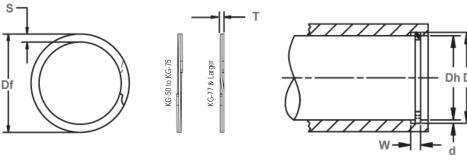
Housing Diameter & Groove Dimensions

RING	HOUSING			GROOVE S					THRUST LOAD (lbs.)					
NO.	DIAMETER	DIAMETER		DIAMETER WIDTH		DEPTH FREE DIAMETER			THICK	(NESS	SECTION		RING	GR00VE
	(In.)						DIAM	EIEN					Safety factor of	Safety factor of
	Dh	Dg	Tol.	w	Tol.	d	Df	Tol.	T	Tol.	S	Tol.	3	2
KG-181	1.812	1.922	1011	.068		.055	1.940	1011	.062		.128		14820	7050
KG-185	1.850	1.962	+.005	.068	+.004	.056	1.981	+.020	.062	1	.158	+.003	15130	7320
KG-187	1.875	1.989	005	.068	000	.057	2.008	000	.062	1	.158	005	15340	7560
KG-193	1.938	2.056	1	.068	1	.059	2.075	1	.062		.158	1	15850	8080
KG-200	2.000	2.122	1	.068	1	.061	2.142	1	.062		.158	1	16360	8620
KG-206	2.062	2.186		.086		.062	2.201		.078		.168		21220	9040
KG-212	2.125	2.251	1	.086	1	.063	2.267	1	.078		.168	1	21870	9460
KG-218	2.188	2.318]	.086]	.065	2.334]	.078		.168]	22520	10050
KG-225	2.250	2.382]	.086]	.066	2.399]	.078		.168]	23160	10500
KG-231	2.312	2.450]	.086		.069	2.467	+.025	.078		.200		23800	11280
KG-237	2.375	2.517]	.086		.071	2.535	000	.078		.200		24440	11920
KG-244	2.440	2.584		.086		.072	2.602		.078	+.003	.200		25110	12420
KG-250	2.500	2.648]	.086		.074	2.667		.078	003	.200		25730	13080
KG-253	2.531	2.681]	.086		.075	2.700		.078		.200		26050	13420
KG-256	2.562	2.714	+.006	.103	+.005	.076	2.733		.093		.225		29940	13760
KG-262	2.625	2.781	006	.103	000	.078	2.801		.093		.225		30680	14470
KG-268	2.688	2.848]	.103]	.080	2.868		.093		.225	+.004	31410	15200
KG-275	2.750	2.914		.103		.082	2.934	+.030	.093		.225	006	32140	15940
KG-281	2.813	2.980		.103]	.084	3.001	000	.093		.225]	32880	16700
KG-283	2.834	3.006		.103		.086	3.027		.093		.225		33120	17230
KG-287	2.875	3.051		.103		.088	3.072		.093		.225		33600	17880
KG-300	3.000	3.182		.103		.091	3.204		.093		.225		35060	18300
KG-306	3.062	3.248		.120		.093	3.271		.111		.281		42710	20130
KG-312	3.125	3.315		.120		.095	3.338		.111		.281		43590	20990
KG-315	3.157	3.348		.120		.096	3.371	+.035	.111		.281		44040	21420
KG-325	3.250	3.446		.120		.098	3.470	000	.111		.281		45330	22510
KG-334	3.346	3.546		.120		.100	3.571		.111		.281		46670	23650
KG-347	3.464	3.675	I	.120		.105	3.701		.111		.281		48320	25710



KG Spiral Housing Rings

These 2-turn rings provide 360° groove contact and are ideal for applications with high thrust loads.



Free Diameter & Ring Measurements

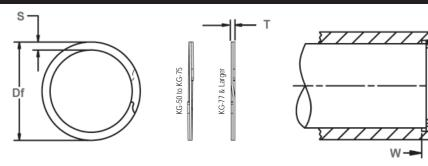
Housing Diameter & Groove Dimensions

RING	HOUSING		C	ROOVE SIZ	7E				THURST LOAD (lbs.)					
NO.	DIAMETER	DIAN	1ETER		OTH	DEPTH	FRI	EE		SIZE KNESS	SEC.	TION	RING	GROOVE
NO.	DIAMETER	DIAMETER		W.D		DEFIN	DIAMI		"""	IIIIGKNESS		IION	Safety	Safety
	(In.)						DIAM	LILII					factor of	factor of
	Dh	Dg	Tol.	w	Tol.	d	Df	Tol.	т	Tol.	S	Tol.	3	2
KG-350	3.500	3.710	101.	.120	101.	.105	3.736	101.	.111	101.	.281	101.	48820	25980
KG-354	3.543	3.755		.120		.106	3.781	1	.111		.281	+.004	49420	26550
KG-356	3.562	3.776		.120		.107	3.802	1	.111		.281	006	49690	26940
KG-362	3.625	3.841		.120	1	.108	3.868	1	.111		.281	.000	50560	27670
KG-375	3.750	3.974		.120	1	.112	4.002	1	.111		.312		52310	29690
KG-387	3.875	4.107	+.006	.120	+.005	.116	4.136	+.035	.111	+.003	.312		54050	31770
KG-393	3.938	4.174	006	.120	000	.118	4.203	000	.111	003	.312		54930	32850
KG-400	4.000	4.240		.120	1	.120	4.270	1	.111		.312		55800	33930
KG-412	4.125	4.365		.120	1	.120	4.369	1	.111		.312		57540	34990
KG-425	4.250	4.490		.120]	.120	4.501	1	.111		.312		59280	36050
KG-433	4.330	4.570		.120]	.120	4.588]	.111		.312		60400	36730
KG-450	4.500	4.740		.120		.120	4.770		.111		.312		62770	38170
KG-462	4.625	4.865		.120		.120	4.899		.111		.312		64510	39230
KG-475	4.750	4.995		.120		.123	5.030		.111		.312		66260	41300
KG-500	5.000	5.260		.120		.130	5.297		.111		.312		69740	45950
KG-525	5.250	5.520		.139		.135	5.559		.127		.350	+.004	83790	50100
KG-537	5.375	5.645	+.007	.139	+.006	.135	5.690	+.050	.127	+.004	.350	008	85780	51290
KG-550	5.500	5.770	007	.139	000	.135	5.810	000	.127	004	.350		87780	52480
KG-575	5.750	6.020		.139		.135	6.062		.127		.350		91770	54870
KG-600	6.000	6.270		.139		.135	6.314		.127		.350		95760	57260
KG-625	6.250	6.530		.174		.140	6.576		.156		.380		122520	61850
KG-650	6.500	6.790		.174		.145	6.838	+.055	.156		.380		127420	66620
KG-662	6.625	6.925		.174		.150	6.974	000	.156		.380		129870	70240
KG-675	6.750	7.055	+.008	.174	+.008	.153	7.105		.156	+.005	.380		132320	73000
KG-700	7.000	7.315	008	.174	000	.158	7.366		.156	005	.380		137230	78180
KG-725	7.250	7.575		.209		.163	7.628	+.070	.187		.418		170370	83530
KG-750	7.500	7.840		.209		.170	7.895	000	.187		.418		176240	90120
KG-775	7.750	8.100		.209		.175	8.157		.187		.418		182120	95870

www.rotorclip.com

+1 732.469.7333 • sales@rotorclip.com





Free Diameter & Ring Measurements

Housing Diameter & Groove Dimensions

RING	HOUSING			OOVE SIZE					THRUST L	OAD (lbs.)				
NO.	DIAMETER	DIAMETER		ETER WIDTH		DEPTH	FREE DIAMETER		THICK	THICKNESS		CTION	RING	GROOVE
	(1)						DIAM	EIEK					Safety	Safety
	(In.) Dh	Dg	Tol.	W	Tol.	d	Df	Tol.	T 1	Tol.	S	Tol.	factor of 3	factor of 2
KG-800	8.000	8.360	101.	.209	101.	.180	8.419	101.	.187	101.	.418	101.	187990	101790
KG-825	8.250	8.620		.209	1	.185	8.680		.187		.437		193870	1077880
KG-850	8.500	8.880		.209	1	.190	8.942		.187		.437	+.004	199740	114160
KG-875	8.750	9.145	+.008	.209	1	.198	9.209	+.070	.187		.437	008	205620	122460
KG-900	9.000	9.405	008	.209	1	.203	9.471	000	.187		.437		211490	129140
KG-925	9.250	9.669		.209	1	.210	9.737		.187		.437		217370	137310
KG-950	9.500	9.930		.209]	.215	10.000		.187		.500		223240	144380
KG-975	9.750	10.189		.209]	.220	10.260		.187		.500		229120	150620
KG-1000	10.000	10.450		.209		.225	10.523		.187		.500		234990	159040
KG-1025	10.250	10.711		.209		.235	10.786		.187		.500		246740	174420
KG-1050	10.500	10.970		.209		.231	11.047		.187		.500		240870	167370
KG-1075	10.750	11.234		.209	+.008	.242	11.313		.187	+.005	.500		252620	183890
KG-1100	11.000	11.495		.209	000	.248	11.575		.187	005	.500		258490	192830
KG-1125	11.250	11.756	+.010	.209		.253	11.838		.187		.500		264370	201190
KG-1150	11.500	12.018	010	.209		.259	12.102	+.120	.187		.562		270240	210540
KG-1175	11.750	12.279		.209		.265	12.365	000	.187		.562		276120	220100
KG-1200	12.000	12.540		.209		.270	12.628		.187		.562	+.005	281990	229020
KG-1225	12.250	12.801		.209		.276	12.891		.187		.562	015	287860	238990
KG-1250	12.500	13.063		.209		.282	13.154		.187		.562		293740	249170
KG-1275	12.750	13.324		.209		.287	13.417		.187		.562		299610	258660
KG-1300	13.000	13.585		.209		.293	13.680		.187		.662		305490	269240
KG-1325	13.250	13.846		.209		.298	13.943		.187		.662		311360	279100
KG-1350	13.500	14.108	0.10	.209		.304	14.207	4.40	.187		.662		317240	290100
KG-1375	13.750	14.369	+.012	.209		.310	14.470	+.140	.187		.662		323110	301300
KG-1400	14.000	14.630	012	.209		.315	14.732	000	.187		.662		328990	311730
KG-1425	14.250	14.891		.209	1	.321	14.995		.187		.662		334860	323340
KG-1450	14.500	15.153		.209		.327	15.259		.187		.750		340740	335160
KG-1475	14.750	15.414		.209		.332	15.522		.187		.750		346610	346150
KG-1500	15.000	15.675		.209		.338	15.785		.187		.750		352490	358380